

## **BEVERAGE-AIR**

3779 Champion Blvd., Winston-Salem, NC 27105 1-888-845-9800 Fax# 1-336-245-6453 http://www.Beverage-Air.com

# CUSTOMER'S CHOICE FOR A HOT KITCHEN Tested & Certified to Ambient Class of 100°F

## 3 Year Parts/Labor Warranty Additional 2 Year Compressor Warranty

#### SPE60 ELITE SERIES — MEGA TOP

Fifty percent greater pan capacity than the all around standard prep table. Features enhanced refrigeration system. Improved airflow and less temperature gradient inside the cabinet. Better airflow management and uniform temperature distribution throughout the cabinet. Pans are cooled from the bottom, eliminating the necessity of air blanket. Airflow assures that product in open containers is kept below 41°F and above freezing. This translates into increased product shelf life, higher quality food, better food appearance, fresher product and a reduction of bacteria build-up to combat food-borne illnesses.

#### **CABINET CONSTRUCTION**

Exterior construction includes heavy-duty stainless steel finish on front, sides, top, door(s) and grille. Removable hoods and insulated lid assemblies are made of matching stainless steel. Cabinet back and bottom are constructed of galvanized steel. Interior liner is made of aluminum for superior resistance to corrosion.

Doors are mounted to face of cabinet on cartridge style hinges permitting them to self close under their own weight. Hinges also allow doors to stay open 120° and permit easy door removal for service and cleaning if required. A plug in type vinyl magnetic gasket is attached to each door for positive seal. Door handle is made from extruded aluminum with a black anodized finish. It is contoured to permit easy opening of doors with fingers from both top and bottom of handle.

Cabinet insulation is CFC free foamed-in-place polyurethane of twoinch minimum thickness. Six-inch casters, 2 with brakes, are standard. Legs are available as an option.

Cutting board supplied with cabinet is 10" wide constructed of highdensity white polyethylene plastic. It is readily removable for cleaning. Two epoxy-coated steel wire shelves per section are supplied as standard. Pans furnished are 4" deep and made of polycarbonate plastic.

#### REFRIGERATION

More robust refrigeration system provides added capacity and efficiency. Systems are designed using CFC free R134a refrigerant. Forced air from evaporator is moved under pans, which are recessed 2" from top of cabinet. Forced air over the condenser is drawn from back and bottom of cabinet. Automatic condensate evaporator is provided to eliminate the need of floor drains.

### FOOD PREPARATION SERIES PREP TABLES SPE60 ELITE SERIES MEGA TOP

MODELS: SPE60-12M SPE60-18M SPE60-24M



#### **ELECTRICAL CONNECTION**

Units pre-wired at factory and include 8' long cord and plug











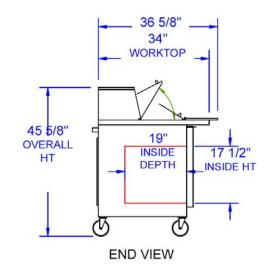
Model Specified	Store#
Location	Quantity

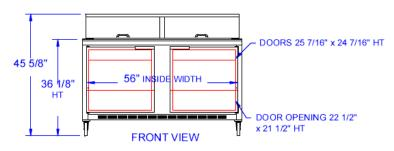


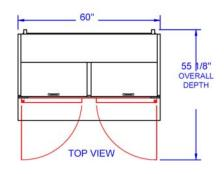
### **PLAN VIEWS**

## Food Preparation Table — Mega Top Models: SPE60-12M, SPE60-18M, SPE60-24M

MODEL	SPE60-12M	SPE60-18M	SPE60-24M
EXTERNAL DIMENSIONAL DATA			
Length Overall (inches) Length Overall (mm)	60" 1524	60" 1524	60" 1524
Depth Overall (inches) Depth Overall (mm)	36 5/8" 930	36 5/8" 930	36 5/8" 930
Height Overall— (inches) Height Overall— (mm)	45 1/2" 1156	45 1/2" 1156	45 1/2" 1156
Number of doors	2	2	2
Depth with Door Open 90 °	53 3/4"	53 3/4"	53 3/4"
Clear Door Opening (inches)	22 1/2" x 21 1/2"	22 1/2" x 21 1/2"	22 1/2" x 21 1/2"
INTERNAL DIMENSIONAL DATA			
NET Capacity (cubic ft.) NET Capacity (Liters)	17.1 484	17.1 484	17.1 484
Internal Length Overall (inches) Internal Length Overall (mm)	56" 1422	56" 1422	56" 1422
Internal Depth Overall (inches) Internal Depth Overall (mm)	19 3/4" 502	19 3/4" 502	19 3/4" 502
Internal Height Overall—(inches) Internal Height Overall—(mm)	17 5/8" 448	17 5/8" 448	17 5/8" 448
Number of shelves	4	4	4
ELECTRICAL DATA			
Full Load Amperes 115/60/1	9.6	9.6	9.6
ENERGY CONSUMPTION (KWH)	4.4	4.4	4.4
REFRIGERATION DATA			
Horsepower	1/3	1/3	1/3
WEIGHT DATA			
Gross Weight (Crated lbs)	367	383	397
Gross Weight (Crated kg)	167	174	180









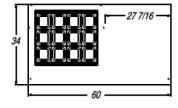








SPE60-12M TOP VIEW



SPE60-18M TOP VIEW

